2020 Annual General Meeting





Introduction & 2019 Annual Overview

Gord Dobrowolsky Chairperson





Annual General Meeting Agenda

Safety Highlights – Vice-President, Prevention & Employer Services

Quality & Timeliness Highlights – Vice-President, Operations

Introduction & Overview – Chair **2019 Overview – CEO** Financial Highlights – CFO Future Outlook – CEO Q&A Closing Comments – Chair



Meredith Principles

The Meredith Principles are a historic compromise in which employers fund the workers' compensation system and injured workers in turn surrender their right to sue their employer for their injury.

- No-fault compensation
- Security of benefits
- Collective liability

- Independent administration
- Exclusive jurisdiction





2019 Overview

Fully Funded 115%

Employer **Resource** Centre established

of employers 88% achieved Mission: Zero

433,622 Number of workers covered

Fatalities & Serious Injuries strategy launched

\$117²⁰¹⁹ Premium Rate

4.95% **Total Injury Rate**

1.86% **Time Loss Rate**



2019 Premium Rates Across Canada

rovince	2019				- SI 42
lanitoba	\$0.95				4.19
lberta	\$1.08				
askatchewan	\$1.17				
ritish Columbia	\$1.55		YUKON	~~~~~~~~~~~~~~~~~~~~~~~~~~~~~~~~~~~~~~~	
rince Edward Island	\$1.58		TERRITORY	NORTHWEST	
ntario	\$1.65				\sum
ewfoundland nd Labrador	\$1.69	////	BRITISH COLUMBIA		
uebec	\$1.79			ALBERTA	-
ukon	\$2.05				MANIT
orthwest Territories nd Nunavut	\$ 2.10		a de la companya de l		ISK
ew Brunswick	\$2.65				
lova Scotia	\$2.65				

WCD Saskatchewan Workers' Compensation Board



2019 Overview

Phil Germain Chief Executive Officer





Mission and Vision

OUR VISION

We eliminate injuries and restore abilities.

We will be a customer-centric organization that continuously seeks to add value for our customers through a culture of continuous process improvement.



OUR MISSION

WCB True North

Our True North objectives guide us toward a culture of continuous process improvement and are core to creating a customer-centric organization.



True North	Definition
Customer Experience	Workers and employers de pay for.
Safety	Every injury is predictable help them eliminate injurie environment.
Quality & Timeliness	Customers rely on us to de We owe our customers de
People	Our people expect leaders environment. Healthy and customers.
Financial	Customers expect us to de at a fair and reasonable co future.



deserve excellent service. That is what employers

e and preventable. Our customers rely on us to es. Our staff deserve to work in a safe and secure

deliver service at the right time, when they need it. efect-free service.

ship to provide a healthy and engaging dengaged staff are better positioned to serve our


eliver value through our services and programs ost and to meet all our obligations now and in the

Safety Highlights





2019 Safety Highlights



13,415 No Time Loss Claims 28,865

Number of Claims Reported

49,297

Active Employer Accounts

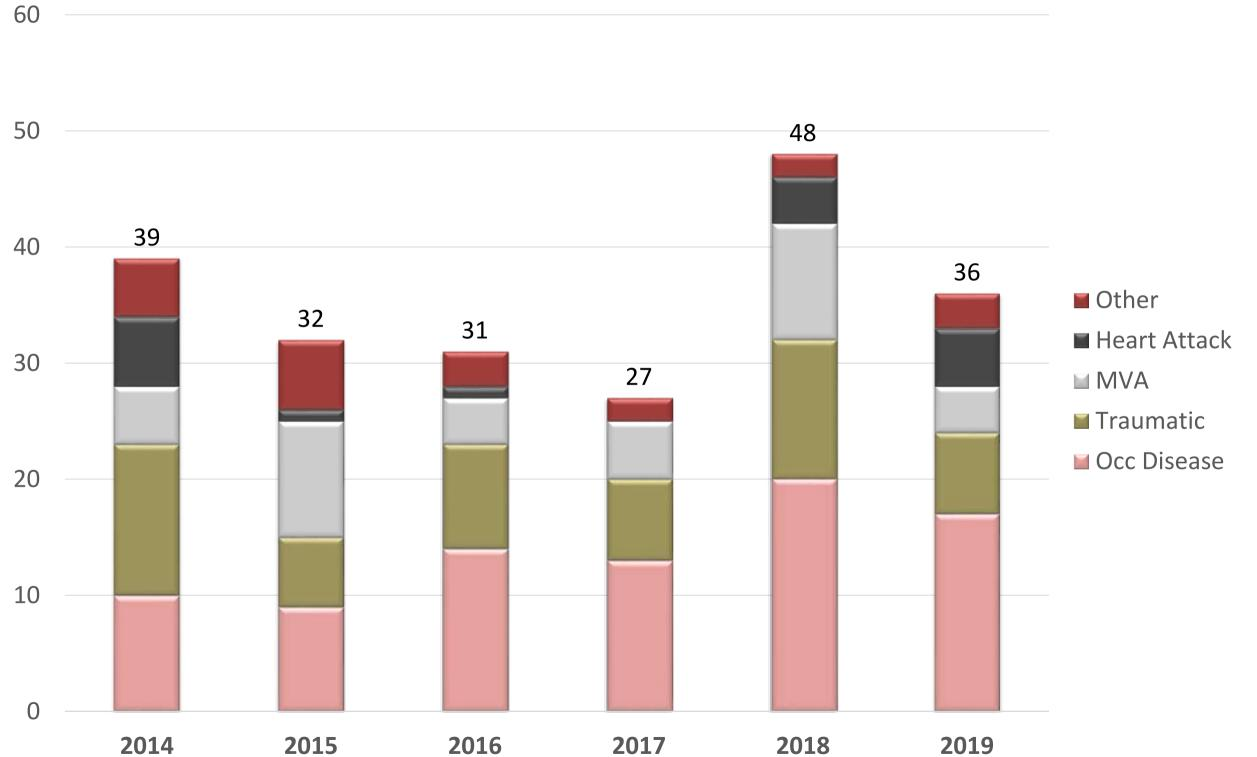
36 Fatalities






433,622 Workers Covered

2019 WORKPLACE FATALITIES





2019 WorkSafe Saskatchewan



- Awareness Campaigns
- Education & Training
- Targeted Initiatives
- Partnerships & Leadership

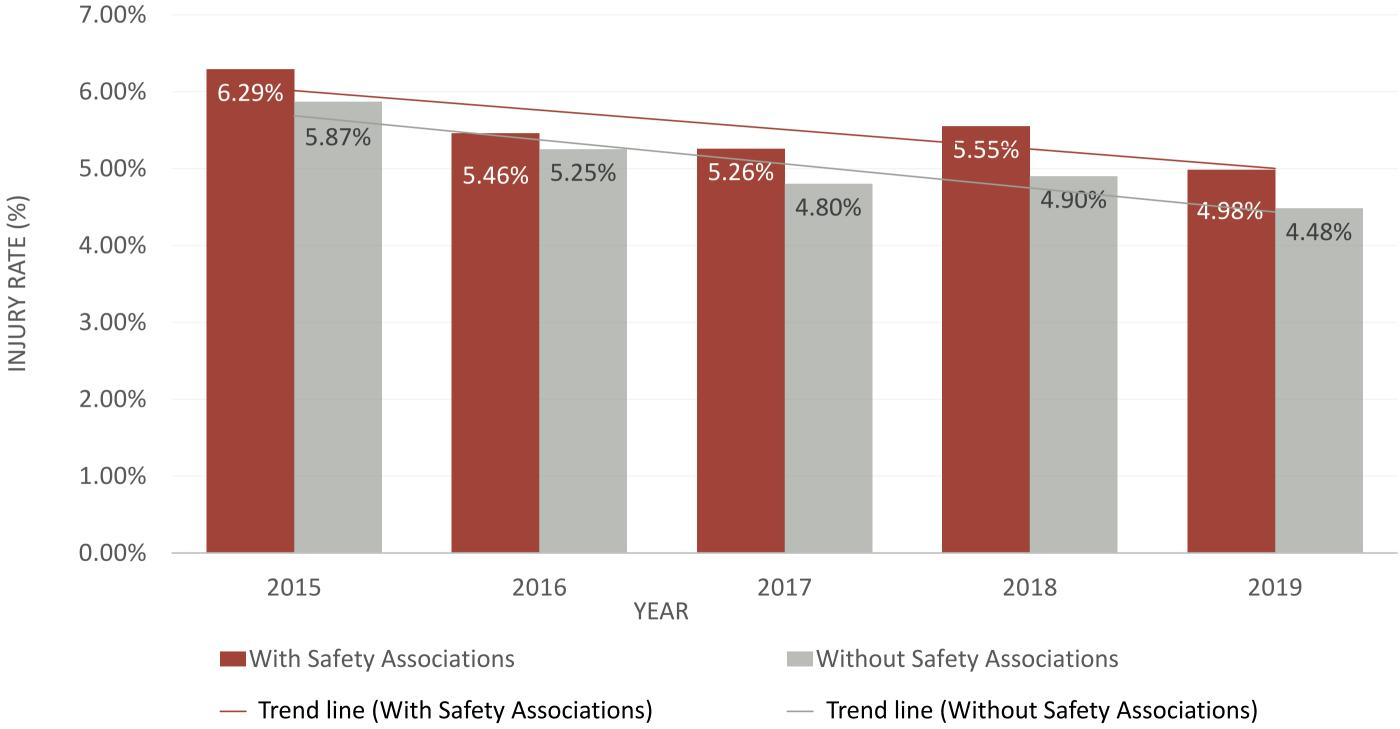




Work to live.

SAFETY ASSOCIATIONS

5-Year Comparison of Total Injury Rates



Fatalities & Serious Injuries Strategy



Analysis of the WCB's fatality data led to four focused priorities:

- asbestos exposure
- work-related motor vehicle crashes (MVC)
- firefighter cancer exposure
- · falls from heights
- * For serious injuries, 2018 is the most recent data available.



#1 cause

of acute-related fatalities is motor vehicle crashes.

66%

尖

of occupational disease fatalities between 2010 & 2018 were asbestos-related.



23%

of occupational disease fatalities between 2010 & 2018 were firefighter cancers.

From 2010 to 2018, health care and transportation were the top two industries with serious injuries and accounted for 28 per cent of all serious injuries in the province.



Hands are the most injured body part, accounting for approximately 20 per cent of all claims accepted.

Back, leg, shoulder and arm injuries represent more than 60 per cent of all serious injuries.







leading cause of workplace fatalities in 2018 was from falling.



Saskatchewan

OH&S



Worksite Visits April 2019 – March 2020

Targeted Employers

Complaint Driven

Officer Initiated/Random

Notifications, Harassment, etc.

Total Worksite Visits



2,842

714

1,174

506





Summary Offence Tickets as of March 31, 2020

Since Inception (Jul/14)

Issued	122	
Guilty	109	
In Progress	1	
Stayed/Withdrawn	12	

2019/20 Fiscal Year

23 20 1 2



Prosecutions as of March 31, 2020

	2018-19
Files sent to Justice	32
Prosecutions Initiated	25
Prosecution Convictions	19
Total Penalties	\$1,447,100

Prosecution outcomes and statistics for the current (and previous years) may be accessed from saskatchewan.ca.



2019-20 20 9 12 \$1,664,500

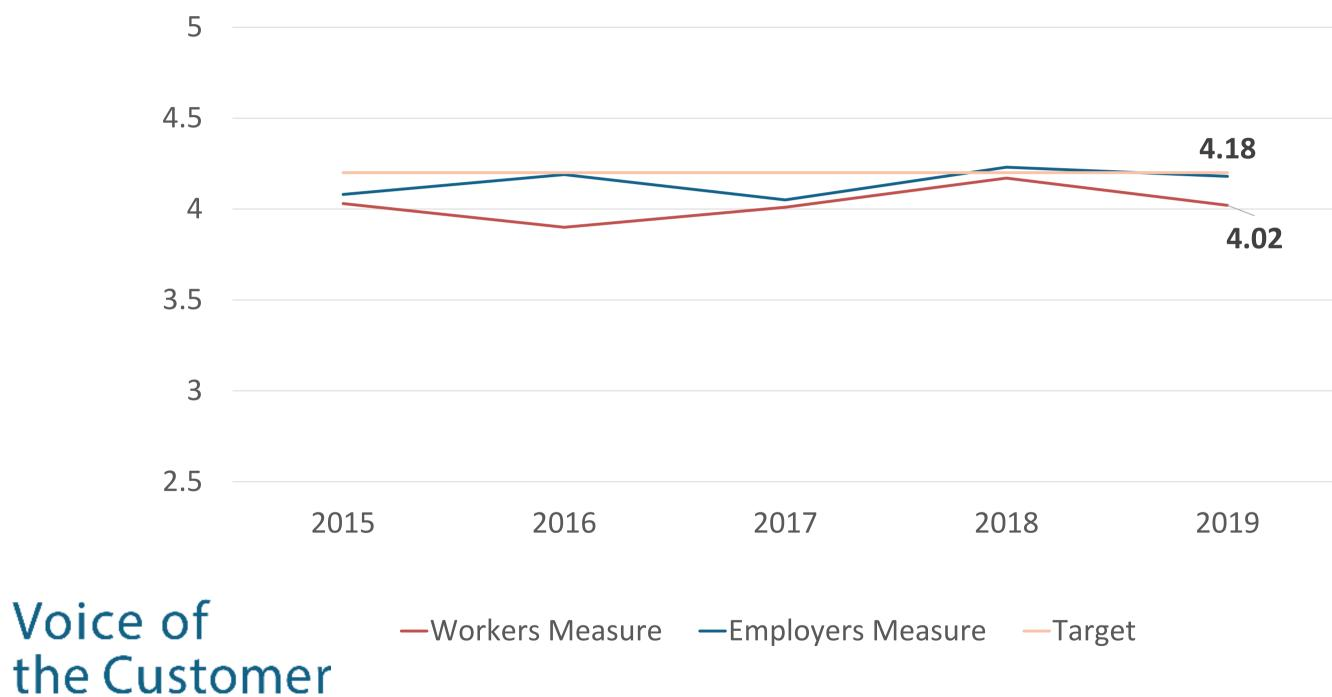


2019 Quality & Timeliness Highlights





CUSTOMER SATISFACTION INJURED WORKERS AND EMPLOYERS



2019 Quality & Timeliness Highlights

15.51%

Year-end six-month persistency metric



70% within 135 days

Time period from notification of injury to identification of the need for additional services*

*Additional services may include physiotherapy, chiropractic, medical and vocational support.







2019 Quality & Timeliness Highlights



Employer Resource Centre launched in 2019



79.19% registered within 5 business days







of payroll audits resulted in adjustments

Financial Highlights





2019 Financial Results





115.1% Funded percentage



per \$1 million of assessable payroll






\$170m

Total comprehensive income

2019 Two Sources of Revenue



Premium Revenue – \$267 million Investment Income – \$277 million

Investment income includes realized investment income of \$115 million 0 and an increase in unrealized gains on investments of \$162 million.

Total Revenue - \$544 million

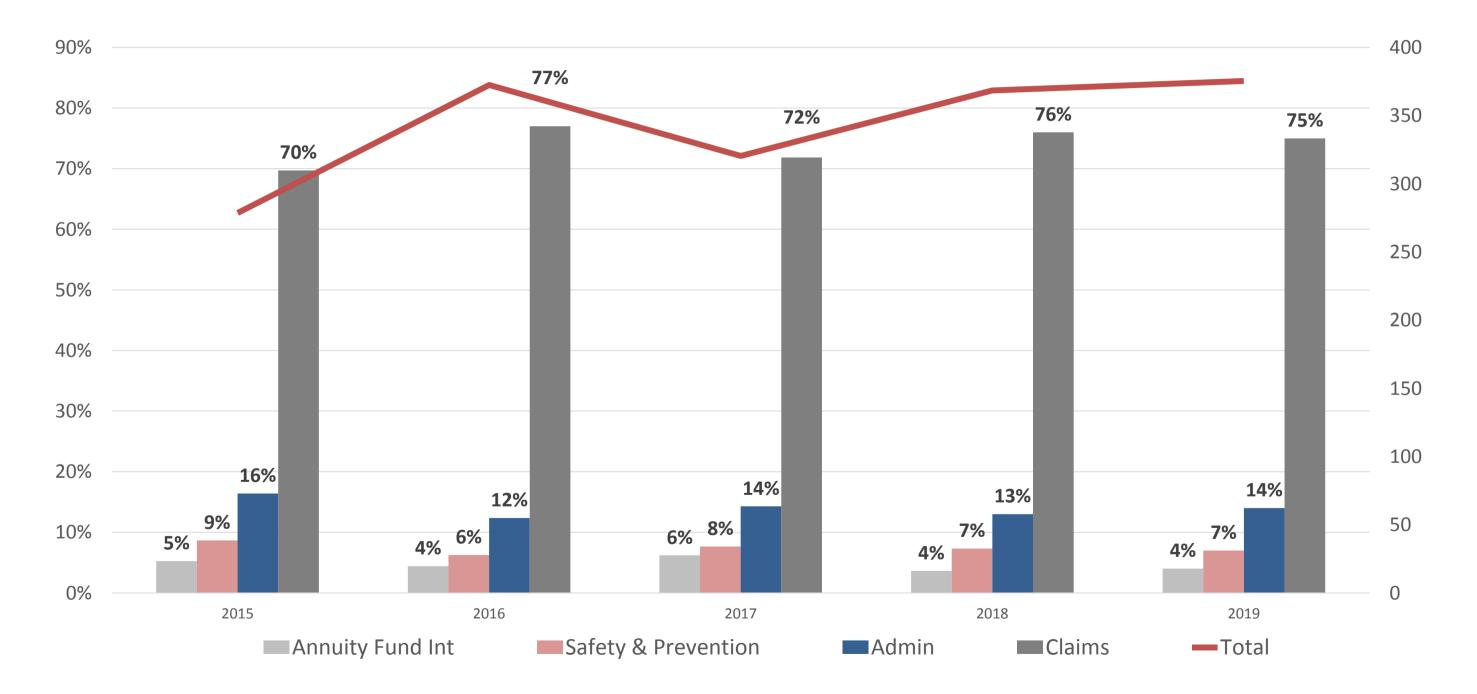




STATEMENT OF OPERATIONS & OTHER COMPREHENSIVE INCOME (LOSS)

(\$000)	2019 Actual	2019 Budget	2018 Actual
Premiums	\$267,210	\$271,054	\$256 <i>,</i> 470
Expenses			
Claims Costs	281,036	292,155	278,220
Administration	52,230	49,953	49,986
Safety & Prevention	25,674	25,722	25,562
Legislated Obligations	1,390	2,405	1,330
Total Expenses	360,330	369,235	355,098
Underwriting Loss	(93,120)	(98,181)	(98,628)
Investment Income (Loss)	277,085	101,000	(41,626)
Annuity Fund Interest	(15 <i>,</i> 065)	(13,500)	(13,375)
Net Income (Loss)	168,900	(10,681)	(153,629)
Other Comprehensive Income (Loss)	630	0	(635)
Total Comprehensive Income (Loss)	\$169,530	\$(10 <i>,</i> 681)	\$(154,264)

TOTAL OPERATING EXPENSES 2015 – 2019 (Millions)



2020 Outlook





2020 OPERATING BUDGET

Revenue Premiums

- Average premium rate is \$1.17 for 2020 and 2021
- Employer assessable payrolls increase by 4% in 2020 and 2% in 2021 due to increases in maximum assessable earnings

Investment Income

• Long-term average return on investments of 5.25% for 2020 and 2021

Claim Costs

- Time Loss Injury rate at 1.67% for 2019 and 1.51% for 2020
- Duration remains the same for 2020 and 2021
- 3.25% annual increase in costs except health care
- Health care costs increasing 5.0% annually

Administration Salary growth of 2% for 2020 Other costs increase at 2-3%

Annuity Interest

Safety and Prevention

and 2% for 2021

Legislated Obligations

per year

 Based on estimated five-year average return on investments of 7.0% for 2020 and 2021

• OH&S increases 2% per year and total safety associations decrease 0.4% for 2020

• Workers' Advocate assumes 2% increase

WCB'S CHALLENGES/OPPORTUNITIES

CHALLENGES

New operating paradigm due to COVID-19 pandemic

Financial management

OPPORTUNITIES

New supports for employers & injured workers (resilient management & staff)

2020 strategic initiatives and operational goals

Market volatility

Create new improvement opportunities

2020 FINANCIAL OUTLOOK

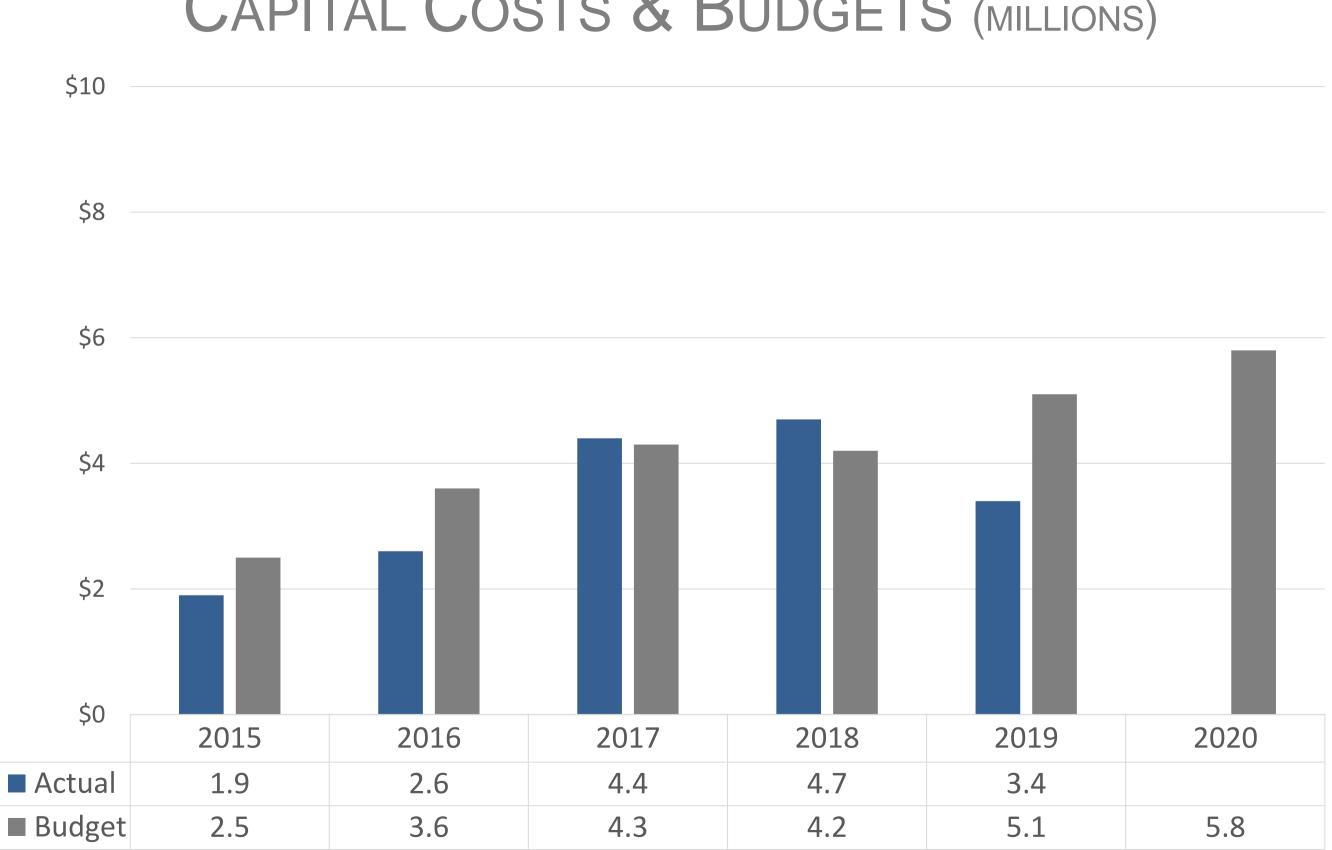
Saskatchewan Workers' Compensation (\$000)

Revenue (premiums) Expenses Underwriting Loss Investment income (loss) Annuity Fund Interest

Net Income (Loss)

2020	2020		
Budget	Projections		
\$ 276,751	\$ 256,072		
<u>\$ 373,437</u>	<u>\$ 344,091</u>		
\$ (96 <i>,</i> 686)	\$ (88,019)		
\$ 114,000	\$ 25,000		
<u>\$ (15,900)</u>	<u>\$ (15,801)</u>		
<u>\$ 1,414</u>	<u>\$ (78,820)</u>		

CAPITAL COSTS & BUDGETS (MILLIONS)



2020 AGM & 2019 Annual Report Overview

Questions





Saskatchewan Workers' Compensation Board



2020 AGM & 2019 Annual Report Overview

Thank you





Saskatchewan Workers' Compensation Board

